

#### **ELMWOOD PARK PUBLIC SCHOOLS**

2023-2024 **S**Y

### BUDGET PRESENTATION

BOARD OF EDUCATION MEETING APRIL 25, 2023 6:30PM

DR. ANTHONY IACHETTI, SUPERINTENDENT OF SCHOOLS

MRS. JILLIAN TORRENTO, ASSISTANT SUPERINTENDENT

MR. MARK S. JACOBUS, BUSINESS ADMINISTRATOR/BOARD SECRETARY



### **BUDGET OVERVIEW**



Oct, 2022 Meet with School Administrators

Nov, 2022 Business Office begins Draft Budget

Dec, 2022 Central Office Meetings Scheduled, Tech, Curriculum, Facilities

Jan, 2023 Meetings begin with BOE Budget Committee

Feb, 2023 Preliminary Budget Finalized

March, 2023 Preliminary Budget submitted to County Office

April, 2023 Advertise and hold Public Hearing



### **DISTRICT GOALS**

- 1. To promote a collaborative environment for teaching, learning, and assessment that inspires creativity, innovation, and differentiation to support all learners.
- 2. To promote and continue to support social-emotional learning and promote a culture of belongingness, equity, and access for all students by strengthening an inclusive instructional program and environment for learning.

#### **EDUCATIONAL HIGHLIGHTS: 2022-2023**



HS Career Pathways Programs

**AMSAT** 

**BAM** 

**GLAPP** 

VAPA

- Summer K-11 "Learning Loss" Program
- Elementary English as a Second Language
- Summer English as a Second Language Program
- Elementary Basic Skills Program
- K-12 Complete 1:1 Chromebook Initiative
- Parent Series



#### **FACILITY HIGHLIGHTS: 2022-2023**



HS Bleacher & Fieldhouse
High School Cafeteria Refrigerator and Freezer
Gilbert Ave Fire Doors
HVAC-Gantner Ave & Board Office
HS Gymnasium HVAC
District-Technology
Switches & Access Points

Classroom-Projectors
Server Upgrade
Maintain 1:1 initiative

Demographic Study to prepare for Pre-K Expansion

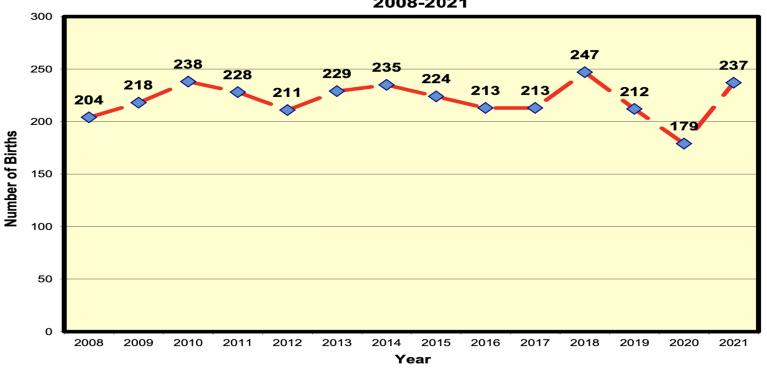


# CURRENT ENROLLMENT TRENDS

	2021	2022	2023	At-Risk	LEP
				Students	Students
Elementary	1134	1133	1185	377	67
Middle School	635	606	598	197	10
High School	734	791	810	258	40
Total	2503	2530	2593	832	107

# **Demographic Study**



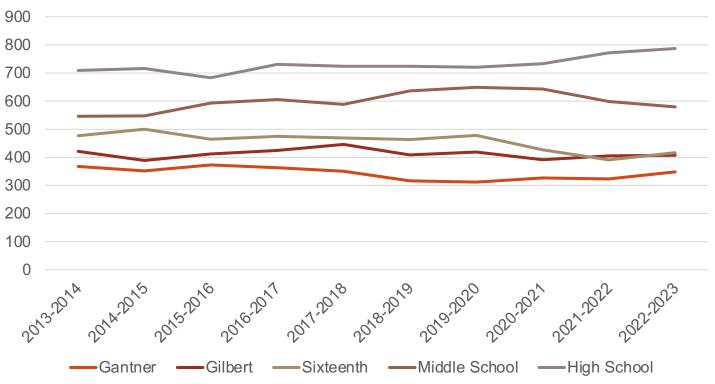




# Births by Elementary School Attendance Area Elmwood Park School District 2008-2021

Birth Year	Gantner Avenue	Gilbert Avenue	Sixteenth Avenue	Unknown
2008	61	42	96	5
2009	71	47	91	9
2010	73	71	85	9
2011	75	51	98	4
2012	64	58	81	8
2013	70	54	93	12
2014	72	58	98	7
2015	70	57	93	4
2016	68	51	87	7
2017	66	49	88	10
2018	71	72	93	11
2019	71	51	86	4
2020	46	42	79	12
2021	62	64	106	5
Total 2008-2021	940	767	1,274	
Difference 2008-2021	+1	+22	+10	

#### **Historical and Projected Enrollments**





# Elmwood Park Housing Impacts

- The site locations of the potential developments are as follows:
  - 871 River Drive
    - 4-story apartment building with a mix of commercial uses
  - 689 River Drive
    - Apartments to be constructed in its place
  - 401-407 Route 46
    - 5-story apartment building to be built in its place.
  - All of the properties would be located in the Gantner Avenue elementary attendance area.



# **Demographic Analysis**


- Elementary
  - 2 of 3 elementary schools are facing seating shortage
  - Class sizes are in excess of 25 students per class
  - Schools enrollment increased since 2020-2021
- HS/MS
  - Classroom space/ Limited seating shortage
  - Scheduling adjustments, possible repurposing of some rooms along with additional staff, the school should be able to meet the needs of students based upon the projections.
- District
  - Increase in LEP students across district
  - At-Risk students



## 2023-2024 ADDITIONAL STATE AID

• \$3,383,773

#### **INSTRUCTIONAL PLANS: 2023-2024**



#### New Instructional Materials

Elementary Phonics- \$150,000


World Language- \$250,000

Social Studies- \$250,000



#### MAINTAINING OF CURRENT PROGRAMS

- SEL- Move This World
- Wellness Counseling
- High School Credit Recovery
- High School Dual Enrollment
- Expanded Career Pathways Programs
- Expanded ESY
- ESL Summer Program
- Elementary ESL program
- Summer Learning Program (K-11)
- Elementary STEAM Enrichment
- Elementary Basic Skills
- Elementary Fine Arts Programs







#### **STAFFING 2023-2024**

#### **Elementary**

Speech Therapist
Special Education Teacher
Preschool Teacher

#### **District**

School Nurse Occupational Therapist

#### **Middle School**

English Teacher Mathematics Teacher World Language Teacher

#### **High School**

Special Education Math Teacher Physics/ Physical Science Teacher

> Business Teacher English Teacher



2023-2024
Budget
Details



# Appropriation

Category	Budget Percentage
Instruction & Support Services	44.65%
Tuition	14.02%
Benefits	15.68%
Facilities	8.23%
Transportation	8.33%
Total Operating Budget (FUND 11)	100%

### THREE YEAR TAX ANALYSIS

	2021/2022	2022/2023	2023/2024
	04 565 404	04565404	2 462 402
General Fund	34,765,194	34,765,194	35,460,498
Debt Service	<u>2,264,688</u>	<u>2,395,899</u>	<u>1,686,914</u>
Total	37,029,882	37,161,093	37,147,412

Total 2023-24 School Year Taxes are \$13,681 less than 2022-23

**Pre-approved Debt Service decreased \$708,985** 



### 2023-2024 TAX IMPACT

2021-2022 Zero Percent Tax Increase

2022-2023 Zero Percent Tax Increase

2023-2024 Two Percent Tax Increase

Average Homeowner assessed at \$334,144 will once again see no increase in annual school tax



### **THANK YOU**

<u>President</u> Louise Gerardi

<u>Vice President</u> Dorin Aspras Trustees
Keith Cannizzo
Doug DeMatteo
Chakib Fakhoury
Elizabeth Mierzejewski
Carrie Paretti
Karen Pena
Daniel Zoltek



